






1N5817 THRU 1N5819 SCHOTTKY BARRIER DIODE



Features

- Schottky Barrier Chip
- Guard Ring Die Construction for Transient Protection
- High Current Capability
- Low Power Loss, High Efficiency
- High Surge Current Capability
- For Use in Low Voltage, High Frequency Inventers,
 Free Wheeling, and Polarity Protection Applications
- This is a Pb Free Device
- . All SMC parts are traceable to the wafer lot
- Additional testing can be offered upon request

Circuit Diagram



Mechanical Data

Case: Molded Plastic

 Terminals: Plated leads, Solderable per MIL-STD-202, Method 208

Method 208

Polarity: Cathode BandMounting Position: Any

Maximum Ratings and Electrical Characteristics @TA=25°C unless otherwise specified

Parameter	Symbol	1N5817	1N5818	1N5819	Units
Maximum repetitive peak reverse voltage	V_{RRM}	20	20	40	V
Maximum DC blocking voltage	V _R	20	30	40	\ \ \
Maximum RMS voltage	V _{R(RMS)}	14	21	28	V
Maximum average forward rectified current 0.375" (9.5mm) lead length at T _L =75°C	I _{F(AV)}	1			А
Peak forward surge current 8.3ms single half sine-wave superimposed on rated load (JEDEC Method)	I _{FSM}	25		А	
Forward Voltage per element @I _F =1A, T _A =25°C @I _F =3A, T _A =25°C	V _F	0.50 0.75	0.55 0.875	0.60 0.90	V
Maximum DC reverse current T _A =25°C At rated DC blocking voltage T _A =100°C	I _R	0.1 10.0		mA	
Typical junction capacitance (Note 1)	Сл	110		pF	
Typical thermal resistance Junction to Ambient	R _{⊝JA}	100		°C/W	
Operating junction and storage temperature range	T _J , T _{STG}	-55 to +150		°C	

Note: 1. Measured at 1MHz and applied reverse voltage of 4.0V D.C.

- China Germany Korea Singapore United States
 - http://www.smc-diodes.com sales@ smc-diodes.com •







Ratings and Characteristics Curves

Fig. 1 Forward Current Derating Curve

1.25

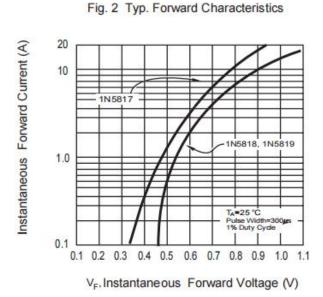
1.0

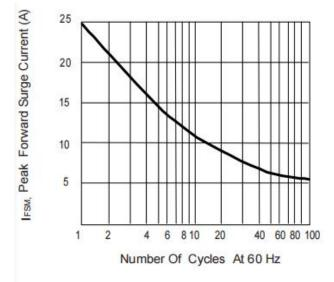
0.75

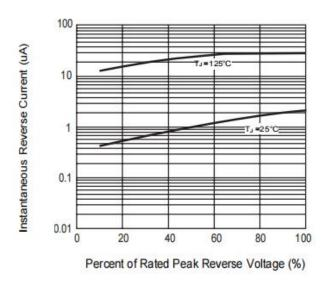
0.50

0 25 50 75 100 125 150 175

T_L Lead Temperature(°C)







[•] China - Germany - Korea - Singapore - United States •

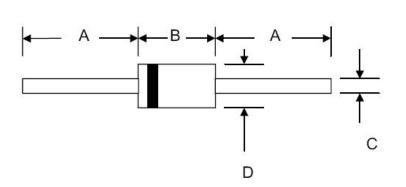
[•] http://www.smc-diodes.com - sales@ smc-diodes.com •







Mechanical Dimensions DO-41



CYMPOL	Millin	neters	Inches		
SYMBOL	Min. Max.		Min.	Max.	
А	25.4	-	1.000	-	
В	4.06	5.21	0.160	0.205	
С	0.70	0.90	0.028	0.034	
D	2.00	2.72	0.079	0.107	

Ordering Information

Device	Package	Shipping	
1N5817 THRU 1N5819	DO-41 (Pb-Free)	5000pcs /Reel	
1N5817TR THRU 1N5819TR	DO-41 (Pb-Free)	5000pcs /Reel	

For information on tape and reel specifications, including part orientation and tape sizes, please refer to our tape and reel packaging specification.

Marking Diagram



Where XXXXX is YYWWL

 1N5817
 = Part Name

 SSG
 = SSG

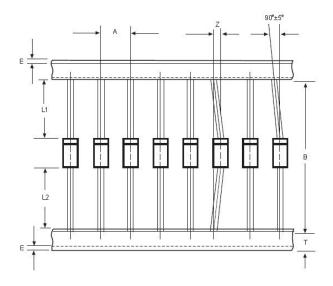
 YY
 = Year

 WW
 = Week

 L
 = Lot Number

Cautions: Molding resin Epoxy resin UL:94V-0

Carrier Tape Specification DO-41



SYMBOL	Millimeters		
STIVIBUL	Min.	Max.	
А	4.50	5.50	
В	50.9	53.9	
Z	-	1.20	
Т	5.60	6.40	
E	-	0.80	
IL1-L2I	-	1.0	

- China Germany Korea Singapore United States
 - http://www.smc-diodes.com sales@ smc-diodes.com •







DISCLAIMER:

- 1- The information given herein, including the specifications and dimensions, is subject to change without prior notice to improve product characteristics. Before ordering, purchasers are advised to contact the SMC Diode Solutions sales department for the latest version of the datasheet(s).
- 2- In cases where extremely high reliability is required (such as use in nuclear power control, aerospace and aviation, traffic equipment, medical equipment, and safety equipment), safety should be ensured by using semiconductor devices that feature assured safety or by means of users' fail-safe precautions or other arrangement.
- 3- In no event shall SMC Diode Solutions be liable for any damages that may result from an accident or any other cause during operation of the user's units according to the datasheet(s). SMC Diode Solution assumes no responsibility for any intellectual property claims or any other problems that may result from applications of information, products or circuits described in the datasheets.
- 4- In no event shall SMC Diode Solutions be liable for any failure in a semiconductor device or any secondary damage resulting from use at a value exceeding the absolute maximum rating.
- 5- No license is granted by the datasheet(s) under any patents or other rights of any third party or SMC Diode Solutions.
- 6- The datasheet(s) may not be reproduced or duplicated, in any form, in whole or part, without the expressed written permission of SMC Diode Solutions.
- 7- The products (technologies) described in the datasheet(s) are not to be provided to any party whose purpose in their application will hinder maintenance of international peace and safety nor are they to be applied to that purpose by their direct purchasers or any third party. When exporting these products (technologies), the necessary procedures are to be taken in accordance with related laws and regulations..